

MARKET ANNOUNCEMENT

4 July 2006

June Volume Update

In June 2006, 3.2 million SEATS¹ trades were transacted on ASX markets, a 48% increase on June 2005. Total SEATS trades were 18.1 million for the 6 months to June 2006 (48% increase on PCP²) and 31.6 million for the 12 months to June 2006 (40% increase on PCP).

Total billable SEATS turnover³ in June 2006 was \$94.5 billion, a 26% increase on June 2005. Total billable SEATS turnover was \$536.6 billion for the 6 months to June 2006 (31% increase on PCP) and \$983.5 billion for the 12 months to June 2006 (27% increase on PCP).

Total Options contracts traded for June 2006 were 2.0 million, a 9% increase on June 2005. Total Options contracts traded were 11.7 million for the 6 months to June 2006 (1% decrease on PCP) and 23.1 million for the 12 months to June 2006 (2% increase on PCP).

For further information

Media:

Gervase Greene Manager, Corporate Relations (BH) +61 2 9227 0464 (Mobile) 0419 496 703 www.asx.com.au/media Investors and analysts:

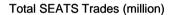
Dimitri Burshtein General Manager, Investor Relations (BH) +61 2 9227 0279 (Mobile) 0414 629 751 www.asx.com.au/shareholder

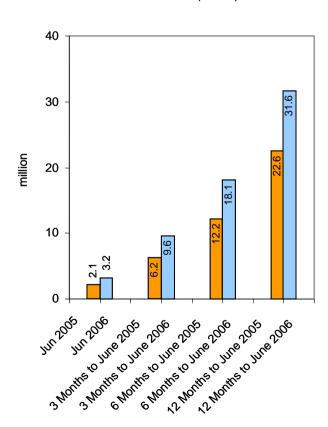
¹ SEATS trades include Equities, Warrants and Interest Rate Securities.

² PCP – previous comparison period.

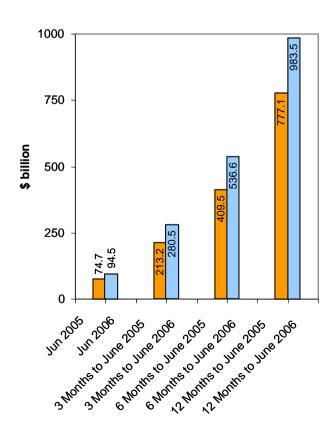
³ Includes crossed trades.

	Jun 2005	Jun 2006	3 Months to June 2005	3 Months to June 2006	6 Months to June 2005	6 Months to June 2006	12 Months to June 2005	12 Months to June 2006
Total SEATS Trades (million) Increase on PCP	2.139	3.169 48%	6.160	9.566 55%	12.173	18.057 48%	22.562	31.637 40%
Total SEATS Billable Turnover (\$ billion) Increase on PCP	\$74.705	\$94.499 26%	\$213.204	\$280.464 32%	\$409.546	\$536.552 31%	\$777.059	\$983.452 27%
Total Options Contracts (million) Increase on PCP	1.862	2.033 9%	5.697	6.031 6%	11.826	11.727 -1%	22.564	23.102 2%





Total SEATS Billable Turnover (\$ billion)



Total Options Contracts (million)

